London Borough of Sutton Air Quality Action Plan 2024 - 2029





SUMMARY

This Air Quality Action Plan (AQAP) has been produced as part of our duty to London Local Air Quality Management. It outlines the action we will take to improve air quality in the London Borough of Sutton between April 2024 and March 2029.

This action plan replaces the previous action plan which ran from 2019 to 2023. Highlights of successful projects delivered through the past action plan include:

- Provision of infrastructure and support to encourage a modal switch to walking and cycling 10
 permanent school streets were introduced in November 2021 and we are planning for
 additional schemes to be implemented.
- A new Sustainable Transport Strategy Supplementary Planning Document was adopted in November 2021.
- Introduce a Dockless electric bike hire scheme to encourage mode-shift amongst residents & commuter's An electric bike hire operator was selected and we launched this scheme with 120 e-bikes in June 2022 at trains stations, urban centres, NHS sites & colleges. Take up was good and continues to grow such that we have renewed the contract for another year.
- Ensure that Smoke Control Areas are appropriately identified and fully promoted and enforced The consolidation of historic Smoke Control Orders has been agreed at a council level.
- Increase use of vegetation and tree planting to help reduce exposure to air pollutants 3978 trees were planted in 2021-2022 alone.
- Installation of ULEV infrastructure including both standard and rapid electric vehicle charging points

Air pollution is associated with a number of adverse health impacts, it is recognised as a contributing factor in the onset of heart disease and cancer. Additionally, air pollution particularly affects the most vulnerable in society: children and older people, and those with heart and lung conditions. There is also often a strong correlation with equality issues, because areas with poor air quality are also often the less affluent areas^{1,2}. The annual health costs to society of the impacts of air pollution in the UK is estimated to be roughly £15 billion³.

The London Borough of Sutton is committed to reducing the exposure of people in Sutton to poor air quality in order to improve health.

We have developed actions that can be considered under seven broad topics:

Monitoring and other core statutory duties: maintaining monitoring networks is absolutely
critical for understanding where pollution is most acute, and what measures are effective to
reduce pollution. There are also a number of other very important statutory duties undertaken
by boroughs, which form the basis of action to improve pollution;

¹ Environmental equity, air quality, socioeconomic status and respiratory health, 2010

² Air quality and social deprivation in the UK: an environmental inequalities analysis, 2006.

³ Defra. Air Pollution: Action in a Changing Climate, March 2010

- Emissions from developments and buildings: emissions from buildings account for about 15% of the NOX emissions across London so are important in affecting NO2 concentrations;
- Public health and awareness raising: increasing awareness can drive behavioural change to lower emissions as well as to reduce exposure to air pollution;
- Delivery servicing and freight: vehicles delivering goods and services are usually light and heavy duty diesel-fueled vehicles with high primary NO2 emissions;
- Borough fleet actions: our fleet includes light and heavy duty diesel-fueled vehicles such as
 mini buses and refuse collection vehicles with high primary NO2 & PM emissions. Tackling our
 own fleet means we will be leading by example;
- Localised solutions: these seek to improve the environment of neighbourhoods through a combination of measures; and
- Cleaner transport: road transport is the main source of air pollution in London. We need to incentivise a change to walking, cycling and ultra-low emission vehicles (such as electric) as far as possible.

Our priorities are:

- Switch trips to less polluting transport modes, including improving infrastructure for cycling and walking
- Increase uptake of low emission and zero carbon vehicles in fleets used by the Borough
- Reducing pollution in and around schools by implementing School Streets
- Minimise emissions from construction
- Enforcing the Non-Road Mobile Machinery (NRMM) Low Emission Zone
- Installing Ultra Low Emission Vehicle (ULEV) infrastructure
- Promoting and enforcing borough-wide smoke control area
- Promoting and delivering energy efficiency retrofitting projects in workplaces and homes
- Awareness raising supporting alert services such as Airtext, and promoting the Mayor of London's air pollution forecasts.

You will see in our annual status reports the Council has worked hard to engage with stakeholders and communities which can make a difference to air quality in the borough. We would like to thank all those who have worked with us in the past and we look forward to working with you again as well with new partners as we deliver this new action plan over the coming years.

In this AQAP we outline how we plan to effectively use local levers to tackle air quality issues within our control.

However, we recognise that there are a large number of air quality policy areas that are outside of our influence (such as Euro standards, national vehicle taxation policy, regulating emissions from taxis and buses), and so we will continue to work with and lobby regional and central government on policies and issues beyond the London Borough of Sutton's direct influence.

RESPONSIBILITIES AND COMMITMENT

This AQAP was prepared by Regulatory Services at the London Borough of Sutton with the support and agreement of the following officers and departments:

Pollution Control, Environment and Neighbourhoods, Housing and Regeneration, Development Control, Climate Action, Communications, Procurement, Public Health, Highways and Sustainable Transport.

This AQAP has been approved by:



Assistant Director of Highways, Transportation and Regulatory Services

Imran Choudhury

Director of Public Health

[to be applied to final version]

Councillor Barry Lewis

Lead Member for Environment & Sustainable Transport

This AQAP will be subject to an annual appraisal of progress. Progress each year will be reported in the Annual Status Report produced by London Borough of Sutton as part of its statutory London Local Air Quality Management duties.

If you have any comments on this AQAP please send them to report author John Sibson, Lead Officer Pollution Control at:

Regulatory Services, London Borough of Sutton, Civic Centre, St Nicholas Way, Sutton SM1 1EA

Telephone: 020 8770 5000

Email: environmentalhealth@sutton.gov.uk

SUMMARY RESPONSIBILITIES AND COMMITMENT

Introduction	1
Summary of current air quality in London Borough of Sutton	1
Figure 1 The mean fraction of mortality attributable to PM2.5 and NO2	2
Figure 2 Modelled map of annual mean NO2 concentrations (from the LAEI 2019)	2
Figure 3 Modelled map of annual mean PM10 (from the LAEI 2019)	3
Figure 4 Modelled map of annual mean PM2.5 (from the LAEI 2019)	3
1.1 AQMAs and Focus areas	4
1.2 Sources of Pollution in London Borough of Sutton	4
Figure 5 NOx Emissions by source and vehicle type (from the LAEI 2019)	5
Figure 6 PM10 Emissions by source and vehicle type (from the LAEI 2019)	5
Figure 7 PM2.5 Emissions by source and vehicle type (from the LAEI 2019)	6
Figure 8 Location of Air Quality Focus Area	
	6
Development and Implementation of London Borough of Sutton AQAP	8
3.1 Consultation and Stakeholder Engagement	8
4. Action Plan	9

Appendix A: Response to Consultation [To be completed after Consultation] **Appendix B:** Reasons for Not Pursuing Action Plan Measures [To be completed after Consultation]

ABBREVIATIONS

AQAP Air Quality Action Plan

AQMA Air Quality Management Area

AQO Air Quality Objective

EV Electric Vehicle

GLA Greater London Authority

LAEI London Atmospheric Emissions Inventory

LAQM Local Air Quality Management

LLAQM London Local Air Quality Management

NRMM Non-Road Mobile Machinery

PM10 Particulate matter less than 10 microns in diameter

PM2.5 Particulate matter less than 2.5 microns in diameter

LBS London Borough of Sutton

TfL Transport for London

Introduction

This Air Quality Action Plan (AQ) outlines the actions that London Borough of Sutton will deliver between 2024 and 2029, in order to reduce concentrations of pollution, and exposure to pollution; thereby positively impacting on the health and quality of life of residents and visitors to the borough. The AQAP It has been developed in recognition of the legal requirement on the local authority to work towards air quality objectives under Part IV of the Environment Act 1995 and relevant regulations made under that part and to meet the requirements of the London Local Air Quality Management statutory process⁴.

1. Summary of current air quality in London Borough of Sutton

The UK Clean Air Strategy released in 2019, provides the overarching strategic framework for air quality management in the UK and contains national air quality standards and objectives established by the Government to protect human health.

London Borough of Sutton is meeting all of the national objectives other than for the gas Nitrogen Dioxide (NO_2). London Borough of Sutton is meeting the current objectives for Particulate Matter (PM_{10} and $PM_{2.5}$). However, for $PM_{2.5}$ the legal objective is far higher than the World Health Organisation (WHO) recommended guideline limit. For this reason, in the London Environment Strategy, the Mayor has committed to meeting the WHO health-based guideline limits across London by 2030. London Borough of Sutton is still exceeding World Health Organisation guideline $PM_{2.5}$ limits, and so a key area of focus will be to help the Mayor meet this 2030 target.

Air pollution is a major cause of premature death and disease; and is the largest environmental risk to public health in the UK. Both short and long-term exposure to air pollution can lead to a wide range of harmful effects which come about at every stage of life. Imperial College London carried out research in 2020 looking at the health burden of current air pollution and estimates of the mortality impacts of $PM_{2.5}$ and NO_2 in London. The overall findings from this research suggest that in 2019 in London Borough of Sutton, the equivalent mortality burden attributable to human-made $PM_{2.5}$ and NO_2 was 7.4%, the fourth lowest in London.⁵ This calculation includes deaths from all causes including respiratory, lung cancer and cardiovascular disease.

⁴ LLAQM Policy and Technical Guidance

https://www.london.gov.uk/what-we-do/environment/pollution-andair-quality/working-boroughs

⁵ Air Quality Information for Public Health Professionals – London Borough of Sutton https://www.london.gov.uk/sites/default/files/sutton air quality for public health professionals.pdf

Figure 1 The mean fraction of mortality attributable to PM_{2.5} and NO₂ in each London borough compared to the London average. Taken from Air Quality Information for Public Health Professionals – London Borough of Sutton 2022.

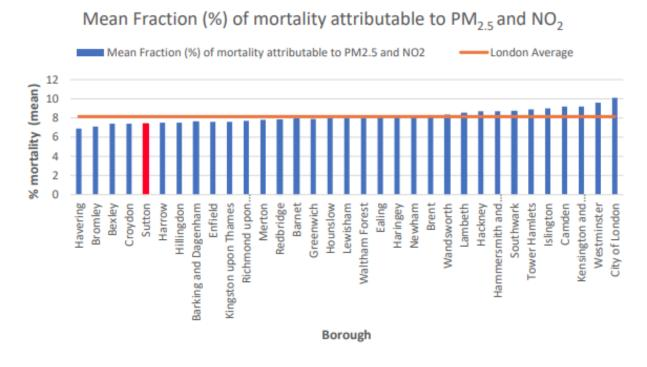
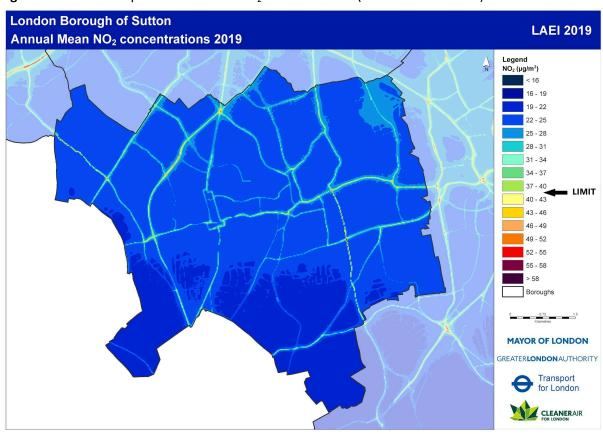


Figure 2 Modelled map of annual mean NO₂ concentrations (from the LAEI 2019⁶)



⁶ LAEI 2019 - London Atmospheric Emissions Inventory, 2019

2

Figure 3 Modelled map of annual mean PM_{10} (from the LAEI 2019)

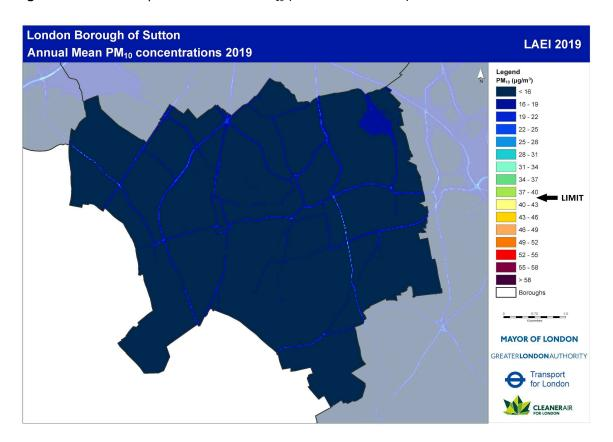
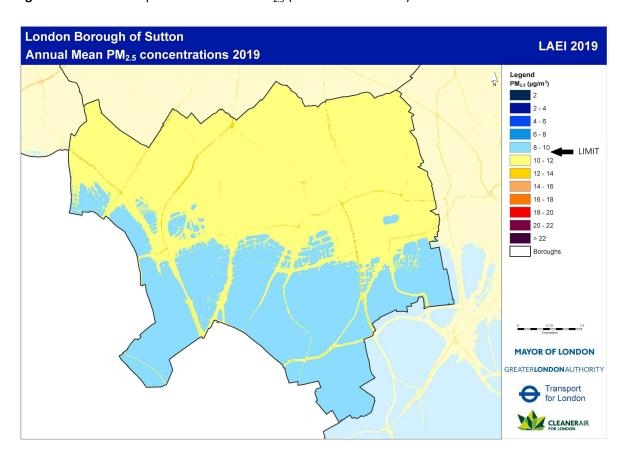


Figure 4 Modelled map of annual mean $PM_{2.5}$ (from the LAEI 2019)



1.1 AQMAs and Focus areas

In London Borough of Sutton an Air Quality Management Area (AQMA) has been declared across the entire borough.

The AQMA has been declared for the following pollutants:

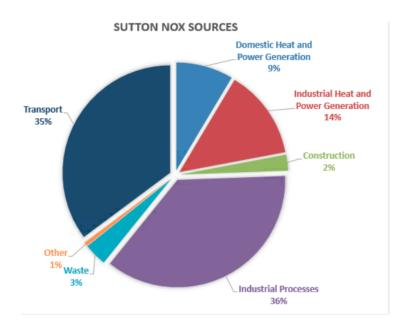
- Nitrogen Dioxide because we continue to fail to meet the National Objective limit value for this pollutant at some of our monitoring stations. At the time the AQMA was declared, modelling indicates it was or was likely to be breached at a number of other locations.
- Particulate Matter (PM₁₀ & PM_{2.5}) because although we are meeting National Limits we are exceeding World Health Organisation air quality guidelines for these pollutants. We have a formal responsibility to work towards reductions of PM_{2.5}, which is a fraction of PM₁₀ and concentrations of PM_{2.5} are Transport, Industrial Process, Construction and Domestic Biomass.

1.2 Sources of Pollution in London Borough of Sutton

Pollution in the London Borough of Sutton comes from a variety of sources. This includes pollution from sources outside of the borough, and, in the case of particulate matter, a significant proportion of this comes from outside of London and even the UK.

Of the pollution that originates in the borough the main sources of NO₂ are Industrial Processes, Transport, Industrial Heat & Power Generation and Domestic Heat & Power Generation. The main sources of particulate matter are Transport, Construction and Domestic Biomass.

Figure 5 NOx Emissions by source and vehicle type (from the LAEI 2019)



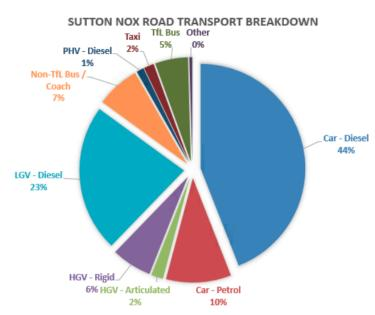
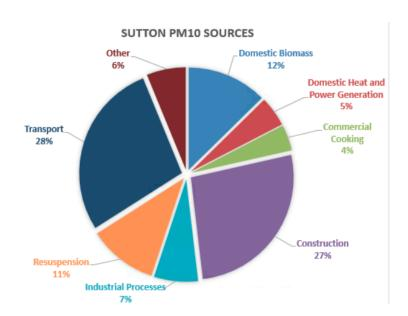


Figure 6 PM₁₀ Emissions by source and vehicle type (from the LAEI 2019)



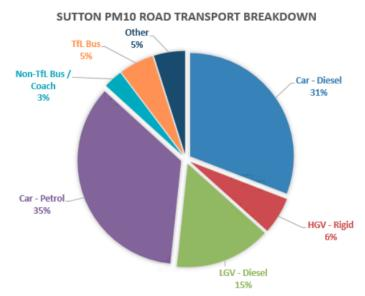
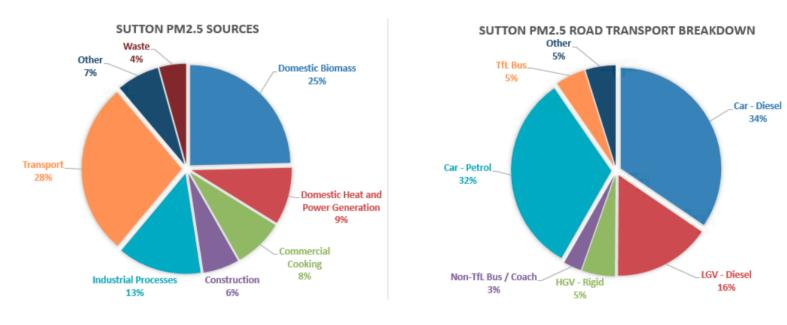


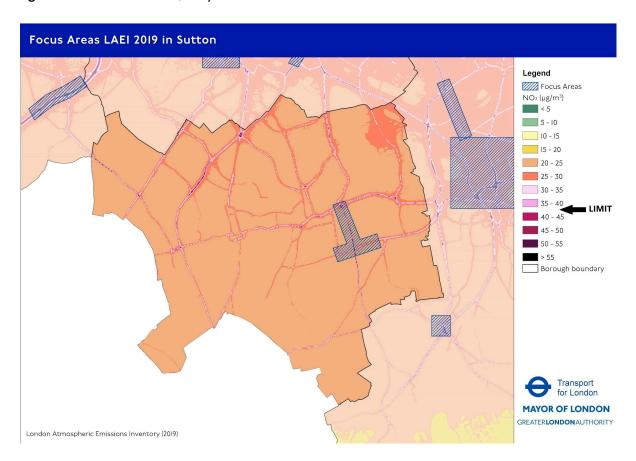
Figure 7 PM_{2.5} Emissions by source and vehicle type (from the LAEI 2019)



An Air Quality Focus Area is a location that has been identified as having high levels of pollution and human exposure. There is one focus area in the borough:

• Woodcote Road, Stanley Park Road & Stafford Road, Wallington;

Figure 8 - locations of Air Quality Focus Area



2. London Borough of Sutton's Air Quality Priorities

Air quality priorities are chosen using an estimation of difficulty of implementation versus magnitude of potential impact on local air quality.

The London Borough of Sutton has nine air quality priorities which are supported by the Action Plan:

- Switch trips to less polluting transport modes
 We are working to achieve further behaviour change through education, training and publicity and by improving walking and cycling infrastructure.
- Increase uptake of zero emission vehicles in the Borough's fleet.
 Review and update policies to guidance on scoring bidders for procurement projects who use low emission or electric vehicles more favourably. Aims to a fully zero emission vehicle waste fleet.
- Reducing pollution in and around schools.
 We propose to consult on the introduction of a third phase, bringing more schools into the School Streets Scheme to protect children at schools from harmful emissions and dangerous traffic.
- Minimise emissions from construction through the development of Sutton's own Technical Construction Guide - setting out the environmental construction standards we are aiming for on council-led schemes and council-owned property, encompassing major works, general maintenance and repairs.
- Enforcing the Non-Road Mobile Machinery (NRMM) Low Emission Zone The borough will continue to take part in a Pan-London NRMM enforcement scheme funded by the Mayor of London's Air Quality Fund. Regular inspections are being made to ensure compliance with the Low Emission Zone for NRMM. We will also ensure that developers are bound by planning conditions to allow only compliant plant and equipment to operate on their sites, registering them appropriately using the GLA's online portal.
- Installing Ultra Low Emission Vehicle (ULEV) infrastructure
 The Council will continue to bid for additional funding to increase electric vehicle (ev) charging infrastructure within the borough, promoting a switch to cleaner vehicles.
- Promoting and enforcing borough wide Smoke Control Area
 The London borough of Sutton is entirely covered by a Smoke Control Area. This prohibits
 the burning of all but the cleanest fuels, except when using an authorised appliance. To
 ensure that borough residents and businesses comply with this rule we will create a
 communications campaign at strategic times of year to raise awareness of the harms
 caused by burning solid fuels in built up areas.
- Promoting and delivering energy efficiency retrofitting projects in workplaces and homes.
 While the borough has been continuing to ensure a high standard of energy efficiency is incorporated into new development, retrofitting old ones is a new priority for this action plan.
- Awareness raising

The borough will continue to promote alert and awareness raising programmes such as Airtext and the Mayor's pollution forecasts to inform the most vulnerable, residents, businesses and visitors in the borough

Update After Draft Complete
3. Development and Implementation of London Borough of Sutton AQAP
3.1 Consultation and Stakeholder Engagement
In developing/updating the action plan we have worked with other local authorities, agencies,

In developing/updating the action plan we have worked with other local authorities, agencies, businesses and the local community to improve local air quality. Schedule 11 of the Environment Act 1995 requires local authorities to consult the bodies listed in Table 3.1. In addition we have undertaken the following stakeholder engagement:

- Consultation and engagement through Citizen Space
- Communications Plan to drive engagement and encourage contributions

The response to our consultation stakeholder engagement is given in Appendix A.

Table 3.1 Statutory Consultation Undertaken

- Secretary of State
- Mayor of London
- Transport for London
- Environment Agency
- Neighbouring Authorities
 - Royal Borough of Kingston upon Thames
 - London Borough of Merton
 - o London Borough of Croydon
 - o Epsom and Ewell Borough Council
 - o Reigate and Banstead Borough Council
 - Surrey County Council
- Clinical Commissioning Group
- Opportunity Sutton (BID)
- Chamber of Commerce

4. Action Plan

Table 4.1 shows the London Borough of Sutton's Air Quality Action Plan.

It contains:

- a list of the actions that form part of the plan grouped under the seven priorities;
- the responsible individual and departments/organisations who will deliver this action;
- estimated ease of implementation;
- expected benefit in terms of emissions and concentration reduction;
- the timescale for implementation
- the outputs, targets and Key Performance Indicators
- how progress will be monitored.

Action	Theme	Measure	Responsibility	Cost	Expected emissions/ concentrations benefit	Timescale	Outputs, Targets and KPIs
		Maintaining and where					Monitoring network maintained and
		possible expanding air					enhanced through a review and appraisal of
	Monitoring	quality monitoring					monitoring locations to ensure continued
	and other	networks, and fulfilling					relevance.
	core	other statutory duties					
	statutory	such as reporting on	Environmental	Low –		Review by end 2024	Attendance at relevant working group
1	duties	progress	Protection	Medium	Moderate benefit	and ongoing	meetings, seminars and training.
							Air Quality Assessments required for 100% of major applications;
							or major approautions,
	Emissions						Sustainable Transport Strategy Strategic
	from						Planning Document sets out planning
	developmen	Ensuring emissions			Benefits potentially		guidelines for the use of Construction
	ts and	from construction are			significant but not		Logistic Plans to mitigate impact on the local
2	buildings	minimised	Planning	Low	quantifiable	Ongoing	area. Measured by the number of

							Construction Management Plans approved through the development control process; Number of construction sites about which relevant complaints are received; 100% of complaints investigated within 3 working days.
							100% of all relevant planning applications to include a condition requiring NRMM compliance; measured as a number per year.
							Continued subscription to the pan-London NRMM Scheme.
	Emissions from	Ensuring enforcement					Provision of a quarterly list of active development sites to the NRMM
		of non-road mobile machinery (NRMM) air	Environmental		Benefits potentially significant but not		enforcement project leads - to ensure the reduction of non-compliant construction
3	buildings	quality policies	Protection	Low	quantifiable	Ongoing	sites.
	Emissions from						100% of relevant applications to include appropriate conditions.
	developmen ts and	Reducing emissions from Combined Heat			Benefits potentially significant but not		Performance to be reported annually as standard in the Annual Status Report on air
4	buildings	and Power (CHP)	Planning	Low	quantifiable	`Ongoing	quality.

5	Emissions from developmen ts and buildings	Applying London Plan 2021 Air Quality Neutral policies to new major development.	Planning	Low	Benefits potentially significant but not quantifiable	Ongoing	100% of relevant applications to include appropriate conditions. Performance to be reported annually as standard in the Annual Status Report on air quality.
6	Emissions from developmen ts and buildings	Urban Greening Factor requirement for relevant development in line with the London Plan; Maintenance plans for green infrastructure secured by planning condition.	Planning	Medium	Benefits are potentially significant but not quantifiable	All officers involved with major schemes to have received training on Healthy Streets Check and apply the checklist to all schemes	100% of relevant applications to include appropriate conditions.
							Suppliers of appliance and fuels visited or contacted regarding the sale of exempt appliances / authorised fuel - target 10 visits per year 100% of complaints investigated within 3 working days, and appropriate enforcement action taken in accordance with out
7	Emissions from developmen ts and buildings	Ensuring Smoke Control Zones are fully promoted and enforced	Pollution Control	Low - Medium	Moderate benefit	Ongoing	Enforcement Policy; Commitment to membership and promotion of the London Woodburning Project 2024/25 - 2027/28

		Promoting and				All domestic boilers	Percentage of Sutton Housing Partnership
		delivering energy				in SHP residential	residential properties fitted with energy
		efficiency and energy				properties to be	efficient boilers;
		supply retrofitting				energy efficient by	
		projects in workplaces				2026.	Energy efficiency improvements delivered
		and homes through EFL			Benefits are small		within Council's own buildings.
	Emissions	retrofit programmes			and localised but can	15% of the borough's	
	from	such as RE:FIT, RE:NEW	Property		be more significant	energy needs to be	15% of the borough's energy needs to be
	developmen	'Sutton Healthy Homes'	Service/		depending on scale	met from renewable	met from renewable or community sources
	ts and	and through borough	Environment		of retrofit	or community	by 2026.
8	buildings	carbon offset funds.	Project Officer	Medium	programme	sources by 2026.	
		Ensure that planning					
		and development					
		within the borough are					
		compliant with relevant					
		planning policies (Air					
		Quality Positive and					
		Healthy Streets					
		Approach) in relation to					
		air quality in order to					
		mitigate the potential					
	Emissions	impacts of development					
	from	on air quality and to					
	developmen	protect the health and					
	ts and	amenity of the					Performance to be reported annually in the
9	buildings	population.	Planning	Medium	Moderate benefit	Ongoing	Annual Status Report on air quality.

	Public health and awareness	Ensure that the Director of Public Health is fully briefed on the content of the Annual Status Reports on air quality in relation to the current situation in our local authority area, actions that have been taken thus far, and what is needed to reduce the health impacts of poor	Environmental		Benefits are small and localised but can be more significant depending on scale of retrofit	,	Air Quality Action Plan signed off by the Director of Public Health Annual Status Reports to be reviewed by the Director of Public Health prior to publication. Air quality updates to be provided to the Director of Public Health through an Air Quality Working Group of officers that will
10	raising	air quality in the future.	Protection	Low	programme		meet a minimum of twice per year.
							Air quality projects and initiatives to be brought to the Air Quality Working Group, membership includes representatives from Public Health and will meet a minimum of twice per year.
		Director of Public					Measured by number of - website hits,
	Public	Health will be consulted			Benefits are		emails or newsletters distributed,hard copy posters/leaflets
	health and	on all relevant air			potentially		distributed
	awareness	quality projects to liaise		Low-	significant but not		- social media interactions
11	raising	with key stakeholders.	Public Health	Medium	quantifiable	Ongoing	(as appropriate)

12	Public health and awareness raising	Promotion of availability of airTEXT air pollution alert system on the website, doctor's surgeries, hospitals, and schools. Mayor's air quality alerts to be disseminated using social media.	Environmental Protection	Low - Medium	Moderate benefit	Ongoing	105 year on year increase in the number of Sutton based registered users of airTEXT service; Quarterly promotion of the airTEXT service through website, social media, NHS and other methods as appropriate. Measured by the number of events where AirTEXT promoted and the number of air quality alerts disseminated.
13	Public health and awareness raising	Work with businesses to support their travel planning. Encourage schools to join the TfL STARS accredited travel planning programme	Sustainable Transport	Low - Medium	Moderate benefit	Ongoing	Number of schools to have accredited travel plans each year, to improve walking and scooting - target of 25 schools in 2024/25, rising to 27 schools in 2025/26, 2026/27 and 2027/28 and 29 schools in 2028/29. Number of businesses engaged with on travel planning using TfL Behaviour Change funding - target still to be established pending planning of the funding spend.
14	Public health and awareness raising	Encourage safe active travel over car use by preserving safe routes to school	Sustainable Transport	Medium	Moderate benefit	Ongoing	Use of TfL Safer Corridors and Neighbourhoods LIP budget including Behaviour Change workstreams; 21 schemes proposed for 2024/25, further targets to be set annually as part of budget management processes.
15	Public health and	Encourage safe active travel over car use by	Sustainable Transport	Medium	Moderate benefit	Ongoing	Subject to TfL for funding, and other funding opportunities, the Council proposes

	awareness raising	maintaining an effective Bikeability service offered to adults, families and all school across the borough					to expand the Bikeability service to engage with 1200 unique children and 200 unique adults per year.
							Promote relevant apps & work with Green Spaces team to identify and promote/sign good, direct walking routes to encourage behaviour change in commuters, local shopper and school journeys (complementary benefit to leisure users of open spaces). This work is subject to specific funding bids through which a range of bid specific targets will be established and reported on annually.
h	Public health and awareness raising	Promote green walking routes over car use	Sustainable Transport	Medium	Moderate Benefit	Ongoing	Produce and distribute a revised cycling & walking map of the Borough by the end of March 2025. This will predominantly be an online tool, enhanced by the delivery of 1000 printed maps every year at events and in local amenities, such as leisure centres, libraries etc. Measure of success through online tracking, visits per page, number of leaflets taken and resident surveys.

							Change in levels of awareness of air quality issues among the school community; measured through hands up surveys and engagement as part of School Street schemes.
	Public health and awareness	Air quality in and	Environmental Protection/ Sustainable Transport /	Low -			Change in modes of transport used to travel to / from school; linked to Action 13. Number of schools that have carried out an air quality audit and/or are using the toolkit of measures to improve air quality - targets
17	raising	around schools	Public Health	Medium	Limited benefit	Ongoing	linked to Action 13.
18	Delivery servicing and freight	Update of procurement policies to reduce pollution from logistics and servicing	Procurement	Medium	Moderate benefit	Ongoing	Work with Waste Contractors and other suppliers to develop plans to trial and then transition to a fully zero emission vehicle fleet by 2029.
19	Delivery servicing and freight	Reducing emissions from deliveries to local businesses and residents	Energy Manager / Head of FM Client / Climate Partnerships Manager	High	High benefit	2024/25 and ongoing	On-street charging points delivered for residents and businesses; target 100 per year. Explore opportunities to work with industry partners to consolidate last mile parcel deliveries and reduce delivery vehicle mileage. Local lockers to be installed in up to 15 locations by the end of 2024/25.

20	Borough Fleet	Reducing emissions from council fleets	Procurement	Low	Limited benefit	2025/2026	Policies reviewed in place which include guidance on scoring bidders using low emission vehicles more favourably by 2026. 60% of Council fleet vehicles to be electric in the next contract, other vehicles minimum Euro6 and no diesel by 2029.
21	Localised solutions	Expanding and improving green Infrastructure (GI)	Parks and Open Spaces	Medium	Moderate benefit		Bid for funding to provide green infrastructure.
		Implement a programme of School	Sustainable Transport and				Feasibility and consultation on School Streets Phase 3 Programme in 2024/25 (subject to funding). Schools engagement taking place through STARS with all schools that have a School Street scheme being engaged with STARS by
22	Localised solutions	Streets, working with residents and schools.	Commissioning (Highways)	Medium	Medium	Ongoing	the end of 2024/25, and thereafter as each additional School Street is implemented.
23	Localised solutions	Undertake 'Neighbourhood Place Shaping' consultation with residents regarding the 'Safer and Healthier Streets' programme, developing and co-designing potential schemes as appropriate.	Sustainable Transport and Commissioning (Highways)	Medium	Medium	Ongoing	Two key areas - Worcester Park and Butter Hill - have been identified for further engagement in 2024 to consider traffic measures, including improvements for pedestrians and ways to manage through traffic levels. No specific measures have been designed yet, and will follow from the engagement in 2024/25 and beyond.

24	Cleaner transport	Ensuring that Sustainable Transport and Air Quality policies and projects are integrated	Pollution Control / Highways & Transport	Low	Benefits potentially significant but not quantifiable	Ongoing	Head of Highways and Sustainable Transport briefed on the Services' role in delivering air quality measures though an Air Quality Working Group of officers that will meet a minimum of twice per year. Briefing prepared for officers on integrating air quality into transport policies and programmes by the end of 2026.
							Number of engine-idling information and educational signs installed; target being 20 new or replacement signs per year.
							Recording the number of complaints about engine idling received where signage exists
						Mapping of complaints received will be ongoing so	and where it doesn't; to inform new locations for signage.
			Pollution			focus will be on reported hotspots.	Number of drivers engaged; target being a minimum of 50 engagements per year.
			Control / Parking			Investigate options for creating No	Number of schools where campaign carried
	Cleaner	Discouraging unnecessary idling by	Services / Sustainable			Engine Idling Zone(s) around a school at	out; starting in 2025/26 and thereafter reaching 3 schools per year.
25	transport	taxis and other vehicles	Transport	Low	Limited benefit	peak times.	reaching 3 schools per year.

26	Cleaner transport	TfL are now proposing for the red bus fleet to be zero emission by 2030. The council will continue to lobby for earlier adoption in Sutton as changes caused by the Bus Review are implemented.	Highways & Sustainable Transport	High	Medium	2030	Lobby TfL for improvements to bus services and fleet in Sutton. A number of agreed routes changes are due to be rolled out in 2024. Improvements to the frequency, coverage and zero emissions status of bus services in the borough, currently around 50% of bus routes are zero emission our target is to work with TfL to secure an increase in 2024/25 and thereafter year on year until 100% of routes are serviced by zero emission buses by 2030.
27	Cleaner transport	Continue to seek improvement to rail services in the borough including metroisation, meaning a more frequent service.	Highways & Sustainable Transport	High	Low	Ongoing	Increase train frequency and improve active travel options to serve the London Cancer Hub and Belmont, achieved through working with TfL and ebike operator(s) to provide improved availability of dockless ebikes through increased deployment of bikes and additional green parking bays. Measured through uptake in use of ebikes via data from the operators and surveys. Support wider metroisation proposals, including turnbacks at Wallington and Cheam
	Cleaner	Deliver and monitor the Parking Strategy to	Highways & Sustainable	Low -			Displacement identified and measures implemented to manage the impact. To aid
28	transport	identify any	Transport and	Medium	High benefit	Ongoing	this understanding the borough have

		displacement activities and reduction in traffic	Parking Services				carried out before and after parking beat surveys at a number of locations to under the impacts where permit parking schemes have been introduced. Beat surveys will continue and will identify reductions in the level of vehicles in the area, and from that it is identified that there will have been local reductions in traffic volumes
		Produce a new travel plan for council staff travel to, from and at work, including HR policies, travel allowances, the use of personal vehicles, pool and electric hire bikes, car clubs, lift sharing and public transport. Encourage partners to do the same.					Travel plan to be completed by the end of 2026.
29	Cleaner transport	As part of this work, review awareness and effectiveness of cycle to work salary sacrifice scheme and investigate the feasibility of a salary sacrifice scheme to	Climate action and sustainability	Low	Medium	2025	Pool bike membership measured through uptake via induction for staff new to this service. Uptake of the salary sacrifice scheme, electric bike hire and car club membership measured through payroll.

		support staff take up of electric vehicles (or other renewable fuels).					
30	Cleaner transport	Encourage e-bike use by working with bike shops to promote offers on e-bikes, promote to residents, and encourage workplaces to introduce electric cargo bikes as part of services/ goods delivery.	Highways & Sustainable Transport / Climate Partnerships Manager	Low	Low	Ongoing	Promotion and uptake of the dockless e-bike scheme through press releases, the Council website and social media. Measured by trip data and hires per day (against the number of bikes available). This is ongoing throughout the life of the Action Plan. Uptake targets for Outer London Boroughs are to be agreed with TfL and reported in the Annual Status Reports. Explore funding opportunities for the introduction of cargo bike schemes to support local business deliveries in 2024/25 and 2025/26.
	Cleaner	Build upon previous successes, securing funding to install electric vehicle charging points in residential roads and at key places across the borough where this supports a switch away from more polluting vehicles, with an aim to install 100	Highways & Sustainable	Medium		At least 100 lamp column chargers added every year. Replacing concrete street lamp column stock will allow implementation of future EV charging points on street lamp columns - Ongoing	Measured by the number and type of accessible electric vehicle charging points installed in the borough each year; there are no current targets for this activity. Measured by the number of electric vehicles registered to postcodes within the borough. Strategy and toolkit to be put in place to create targets in 2024/25. Progress on the electrification of the car
31	transport	points a year.	Transport	- High	Limited benefit	until 2027	club fleet throughout the lifetime of the

							new contract due to commence in 2024/25.
							Progress is reported annually to the
							Environment and Sustainable Transport
							Committee.
		Provision of					
		infrastructure to					Full utilisation of TfL funding for transport
		support walking and					projects each year.
		cycling					
			Highways &				E-bikes promotion including the dockless
		Lobby for	Sustainable				e-bike hire scheme through press releases,
		improvements in	Transport and				the Council website and in council social
		facilities to support	Commissioning			Implement the	media. Measured by trip data and hires per
		walking and cycling on	(Highways)/			Sustainable	day (against the number of bikes available).
	Cleaner	the Transport for	Principal Policy			Transport Strategy	This is ongoing throughout the life of the
32	transport	London Road Network.	Officer	High	Moderate benefit	2020 - 2025	Action Plan.

Key					
Cost Description	Estimated cost range				
Low	< £10,000				
Low - Medium	£10,000 - £50,000				
Medium	£50,000 - 100,000				
Medium - High	£100,000 - £150,000				
High	> £150,000 + ongoing costs				